

LORD ABBETT DEVELOPING GROWTH FUND

GROWTH INVESTING IN THE AGE OF INNOVATION

Accessing Innovation

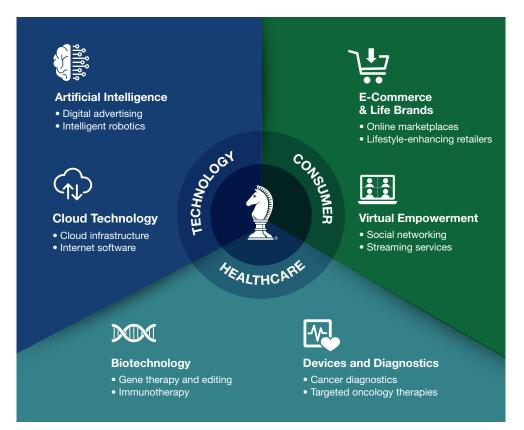
Provides investors with access to the most transformative, high-growth companies in their respective industries.

Dynamic Investment Process

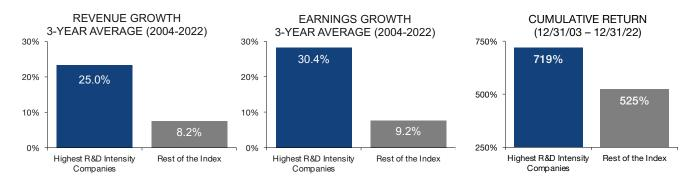
Employs fundamental analysis to identify compelling growth opportunities, along with technical analysis to identify optimal entry and exit points

Experienced, Tenured Team

20+ years of high growth management across market capitalizations, with support from over 70 investment professionals.



The "Innovation Premium" - The Payoff from Investing in High R&D Intensity Companies



Source: FactSet. Data as of 12/31/2022. Past performance is not a reliable indicator or guarantee of future results. For illustrative purposes only and does not represent any specific portfolio managed by Lord Abbett or any particular investment. Indexes are unmanaged, do not reflect the deduction of fees and expenses, and are not available for direct investment. Due to market volatility and evolving market dynamics, the companies identified as high R&D companies may change over time and the performance of High R&D companies may not be similar in the future. *The highest R&D intensity companies defined by the top 10% of the Russell 1000 Index by R&D expense to sales.



An Experienced and Tenured Team



Matthew DeCicco, CFA Partner, Director of Equities, & Portfolio Manager 25 years



F. Thomas O'Halloran, J.D., CFA Partner, Portfolio Manager 37 years



Vernon Bice, CMT Portfolio Manager 23 years



Benjamin Ebel Senior Managing Director, Portfolio Manager 32 Years



Steven Wortman Portfolio Manager 26 Years

TEAM BY THE NUMBERS:

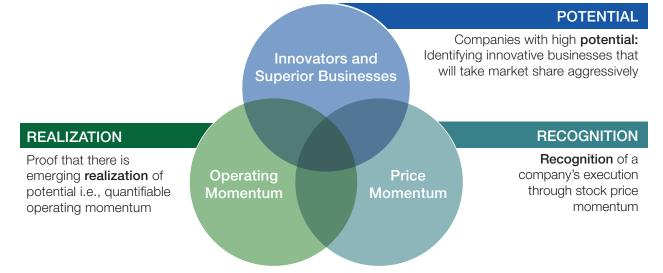
\$10.3 Billion Assets Under Management

- 5 Dynamic, High Growth Strategies
- 11 dedicated portfolio managers and analysts
- 20+ years of experience on average

Source: Lord Abbett. Years of Industry Experience as of 01/01/2024

A Differentiated Approach to Growth and Innovation

Seeking companies at the intersection of these 3 pillars



Risk Statistics (Since PM Inception*)

	Overall Capture Ratio	Sharpe Ratio	Alpha
Developing Growth Fund	105%	0.56	1.60
Category Average	100%	0.50	-0.09
Russell 2000 Growth	100%	0.51	

Source: Lord Abbett and Morningstar. As of 12/31/2023 *PM Inception: 3/1/03.

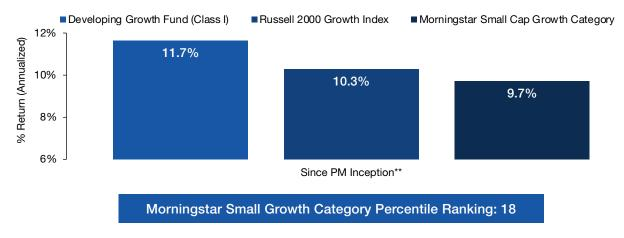
Low Expenses Versus Peers

LOW EXPENSES VERSUS PEERS





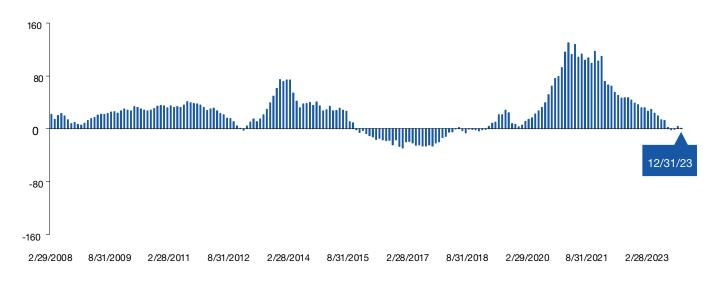
Long Term Performace vs Peers*



Strong Returns On The Upside, Preserve Majority of Gains in Down Markets*

	CALENDAR YEAR					CUMULATIVE				
	2017	2018	2019	2020	2021	2022	2023	2017- 2020	2021- 2023	2017- 2023
Developing Growth Fund	30.3%	5.4%	32.3%	73.0%	-2.4%	-35.9%	8.7%	214.0%	-32.0%	113.5%
Russell 2000 Growth Index	22.2%	-9.3%	28.5%	34.6%	2.8%	-26.4%	18.7%	91.7%	-10.1%	72.2%
Excess	8.1%	14.7%	3.8%	38.3%	-5.2%	-9.6%	-9.9%	122.3%	-21.9%	41.3%

Rolling 5-Year Excess Returns Versus Russell 2000 Growth Index*



Based on 191 rolling 5-year periods since PM Inception**

*Source: Morningstar. As of 12/31/23. **PM Inception: 3/1/03. Past performance is not a reliable indicator or guarantee of future results. The Developing Growth Fund Class I share total return for the one-year period was 8.7%; three-year period was -12.1%; five-year period was 9.2%; and ten-year period was 7.0%. F. Thomas O'Halloran started managing the Developing Growth Fund on 03/01/2003



Morningstar Information:

Morningstar, Inc. ©2024. All rights reserved. The information contained herein is the proprietary information of Morningstar, Inc., may not be copied or redistributed for any purpose and may only be used for non-commercial, personal purposes. The information contained herein is not represented or warranted to be accurate, correct, complete or timely. Morningstar, Inc., shall not be responsible for investment decisions, damages, or other losses resulting from the use of this information. Past performance is no guarantee of future performance. Morningstar, Inc. has not granted consent for it to be considered or deemed an "expert" under the Securities Act of 1933.

Performance data quoted is historical. Past performance is no guarantee of future results. Current performance may be higher or lower than the performance data quoted. The investment return and principal value of an investment in any fund will fluctuate as the prices of the individual securities in which they invest fluctuate, so that shares, when redeemed, may be worth more or less than their original cost. Different investments carry different risk.

Index Information: Indexes are unmanaged, do not reflect the deduction of fees or expenses, and an investor cannot invest directly in an index.

The Russell 2000[®] Growth Index measures the performance of those Russell 2000[®] Index companies with higher price-to-book ratios and higher forecasted growth values.

A Note about Risk:

Developing Growth Fund - The value of investments in equity securities will fluctuate in response to general economic conditions and to changes in the prospects of particular companies, including market, liquidity, currency, and political risks. Small cap company stocks tend to be more volatile and may be less liquid than other types of stocks. Small cap companies may also have more limited product lines, markets, or financial resources and typically experience a higher risk of failure than large cap companies. Investments in growth companies can be more sensitive to the company's earnings and more volatile than the stock market in general. The Fund engages in active and frequent trading of its securities, which may result in increased transaction fees, reduced investment performance, and higher taxes. These factors can adversely affect Fund performance.

The value of investments in equity securities will fluctuate in response to general economic conditions and to changes in the prospects of particular companies, including market, liquidity, currency, and political risks. Mid and small cap company stocks tend to be more volatile and may be less liquid than large cap company stocks. Mid and small cap companies also may have more limited product lines, markets, or financial resources and typically experience a higher risk of failure than large companies. However, larger companies may have slower rates of growth than smaller successful companies. Investments in growth companies can be more sensitive to the company's earnings and more volatile than the stock market in general. The Fund engages in active and frequent trading of its securities, which may result in increased transaction fees, reduced investment performance, and higher taxes. These factors can adversely affect Fund performance.

The information provided is not directed at any investor or category of investors and is provided solely as general information about Lord Abbett's products and services and to otherwise provide general investment education. None of the information provided should be regarded as a suggestion to engage in or refrain from any investment-related course of action as neither Lord Abbett nor its affiliates are undertaking to provide impartial investment advice, act as an impartial adviser, or give advice in a fiduciary capacity. If you are an individual retirement investor, contact your financial professional (registered representatives of broker-dealers and associated persons of registered investment advisers) or other fiduciary about whether any given investment idea, strategy, product or service may be appropriate for your circumstances.

Mutual funds are not insured by the FDIC, are not deposits or other obligations of, or guaranteed by banks, and are subject to investment risks including possible loss of principal amount invested. Lord Abbett Distributor LLC is the principal underwriter of the Lord Abbett Mutual Funds.

Investors should carefully consider the investment objectives, risks, charges, and expenses of the Lord Abbett Funds. This and other important information is contained in the Fund's summary prospectus and/or prospectus. To obtain a prospectus or summary prospectus on any Lord Abbett mutual fund, contact your investment professional, Lord Abbett Distributor LLC at 888- 522-2388 or visit us at lordabbett.com. Read the prospectus carefully before you invest.

Copyright © 2024 by Lord Abbett Distributor LLC. All rights reserved.

FOR MORE INFORMATION: Lord Abbett Client Service: 888-522-2388 | Visit us at: lordabbett.com Lord Abbett mutual fund shares are distributed by LORD ABBETT DISTRIBUTOR LLC 90 Hudson Street, Jersey City, NJ 07302-3973

THIS MATERIAL IS EXCLUSIVELY FOR FINANCIAL PROFESSIONALS ONLY (REGISTERED REPRESENTATIVES OF BROKER/DEALERS OR ASSOCIATED PERSONS OF REGISTERED INVESTMENT ADVISERS). NOT TO BE USED WITH THE PUBLIC IN WRITTEN OR ORAL FORM.